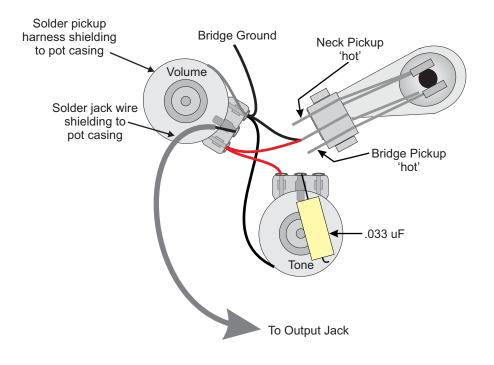
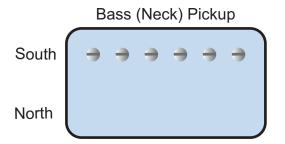
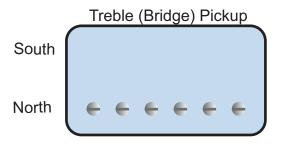
Model: PRS Santana Retro



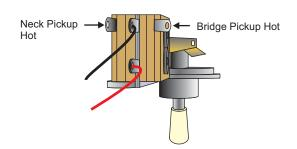
Note Pickup shape is just for reference.
All pickups using this diagram
shall be oriented in this manner.





Bridge location

3-way Pickup Selector Switch:



Operating Instructions

3-way toggle pickup switch:
Position 1 (down) - Treble Pickup
Position 2 - Treble and Bass Pickups
Position 3 (up) - Bass Pickup

