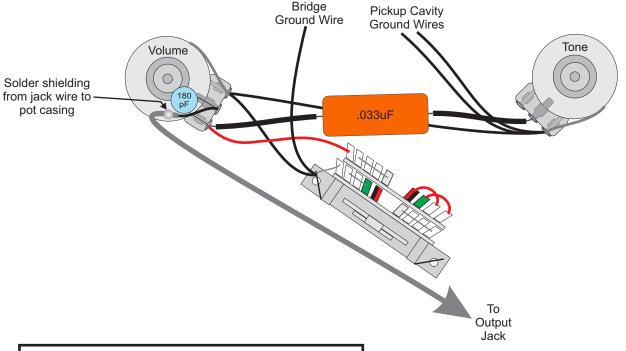


Model: PRS Custom 24 "Floyd" PRS S2 Custom 24

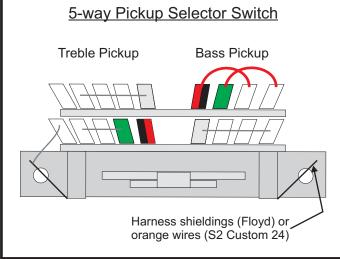
Note: Pickup shape is just for reference.
All pickups using this diagram
shall be oriented in this manner.







Bridge location



Operating Instructions

5-way blade pickup switch:

Position 1 (down) - Treble Pickup

Position 2 - Treble Humbucking Pickup and Bass Single Coil

Position 3 - Treble and Bass Humbucking Pickups

Position 4 - Treble Single Coil and Bass Single Coil

Position 5 (up) - Bass Pickup

