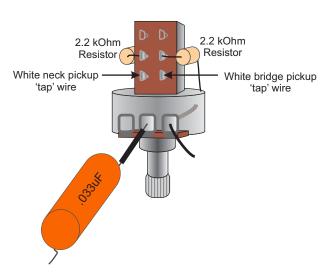
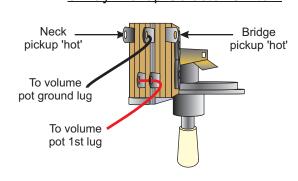
Model: PRS McCarty

Solder ground wire from bridge to volume pot casing Solder neck pickup Pickup Cavity **Ground Wires** harness shielding to volume pot casing (solder bridge pickup harness shielding to Volume neck pickup shielding) Neck Pickup 'hot' \bigcirc Solder jack wire shielded cable to volume pot casing Bridge Pickup 'hot' **Output Jack**

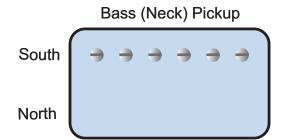
Push-pull Tone Pot:

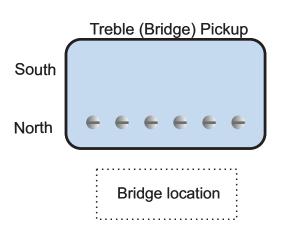


3-way Pickup Selector Switch:



Note: Pickup shape is just for reference.
All pickups using this diagram
shall be oriented in this manner.





Operating Instructions

3-way toggle pickup switch:
Position 1 (down) - Treble Pickup
Position 2 - Treble and Bass Pickups
Position 3 (up) - Bass Pickup
Push-Pull Tone Pot:
Down - Humbucker Mode
Up - Single Coil Mode

