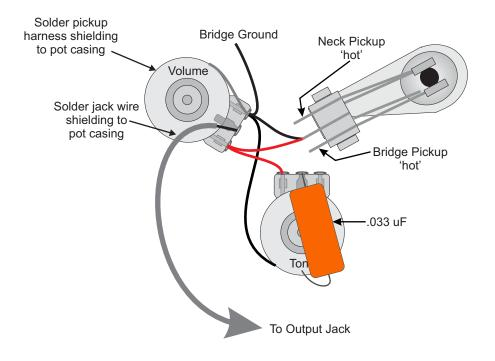
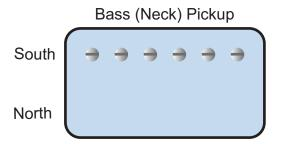
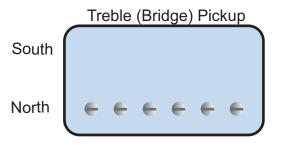
Model: PRS Santana Retro



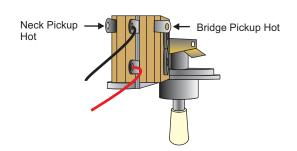
Note Pickup shape is just for reference.
All pickups using this diagram
shall be oriented in this manner.





Bridge location

3-way Pickup Selector Switch:



Operating Instructions 3-way toggle pickup switch: Position 1 (down) - Treble Pickup Position 2 - Treble and Bass Pickups

Position 3 (up) - Bass Pickup

